

QUICK REFERENCE GUIDE



XG3500



XG3500-2



XG3500-3



XG3500-4



XG3500-5



XG3500-6



XG3560



XG3600



XG3900



XG3915



XG3930



XG3930-2



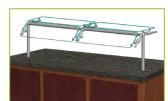
XG3930-3



XG3930-5



XG3935



XG3945



XG3945-3



XG3950



XG3950-2



ॐ GENERAL INFORMATION

Project Name:

Item:
Quantity:

Model: XG3500

Length:

STANDARD NSF LISTED FINISH OPTIONS

☐ Brushed Aluminum	□ Chrome
☐ Gloss Black	■ Wrinkle Black
□ Smoked Copper	□ Polished Brass Finish
Other	

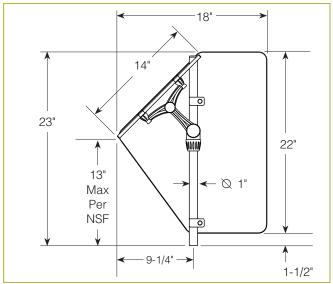
ॐ GLASS THICKNESS

1/4" Tempered Glass (not for shelves)
 Centerline Max 54"
 3/8" Tempered Glass (for shelf or span more than 54")
 Centerline Max 66"
 1/2" Tempered Glass (for shelf or span more than 66")
 Centerline Max 72"

□ 1" Radius Corner (standard) □ Square Corners

XG3500 Combo-Serve





To meet NSF guidelines, end panels are included on all BSI quotations unless specifically excluded. (See End Panel Page for More Details.)

≫ INSTALLATION OPTIONS

Above Country Chainless Charl Country	CC1. F7 Marrat Off v Off Florida
Above-Counter: Stainless Steel Counter	□ SS1: EZ Mount 2" x 8" Flange
Under-Counter: Stainless Steel Counter	☐ SSU3-H: Heavy-Duty Flange
(Requires Under-Counter Reinforcement & Access)	☐ SSU3-N: Narrow Flange
	☐ SSU5-H: Heavy-Duty Flange
	☐ SSU5-N: Narrow Flange
Above-Counter: Millwork Counter	■ MW1: Heavy-Duty Flange
	□ MW2: Narrow Flange
Under-Counter: Millwork Counter	☐ MWU3: Narrow Flange
	MWU4: Compression Installation (not recommended for solid surfaces)
	☐ MWU5: Heavy-Duty Flange
See Installation Page for More Details.	





ॐ GENERAL INFORMATION

Project Name: Item: Quantity: XG3500-2 Model: Length:

STANDARD NSF LISTED FINISH OPTIONS

☐ Brushed Aluminum	□ Chrome
☐ Gloss Black	■ Wrinkle Black
□ Smoked Copper	□ Polished Brass Finish
Other	

ॐ GLASS THICKNESS

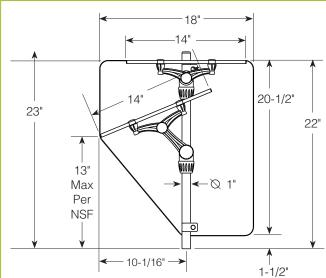
□ 1/4" Tempered Glass (not for shelves) Centerline Max 54" □ 3/8" Tempered Glass (for shelf or span more than 54") Centerline Max 66" □ 1/2" Tempered Glass (for shelf or span more than 66") Centerline Max 72"

1" Radius Co	orner (standard)	🔲 Square C	Corners
--------------	------------------	------------	---------

XG3500-2

Self-Serve w/Top Shelf or Two-Tier Display Shelf





To meet NSF guidelines, end panels are included on all BSI quotations unless specifically excluded. (See End Panel Page for More Details.)

INSTALLATION OPTIONS

Above-Counter: Stainless Steel Counter	□ SS1: EZ Mount 2" x 8" Flange	
Under-Counter: Stainless Steel Counter	☐ SSU3-H: Heavy-Duty Flange	
(Requires Under-Counter Reinforcement & Access)	□ SSU3-N: Narrow Flange	
	□ SSU5-H: Heavy-Duty Flange	
	SSU5-N: Narrow Flange	
Above-Counter: Millwork Counter	■ MW1: Heavy-Duty Flange	
	■ MW2: Narrow Flange	
Under-Counter: Millwork Counter	■ MWU3: Narrow Flange	
	MWU4: Compression Installation (not recommended for solid surfaces)	
	■ MWU5: Heavy-Duty Flange	
See Installation Page for More Details.		





GENERAL INFORMATION

Project Name: Item: Quantity: XG3500-3 Model: Length:

STANDARD NSF LISTED FINISH OPTIONS

☐ Brushed Aluminum	□ Chrome
☐ Gloss Black	■ Wrinkle Black
□ Smoked Copper	□ Polished Brass Finish
Other	

ॐ GLASS THICKNESS

□ 1/4" Tempered Glass (not for shelves) Centerline Max 54" □ 3/8" Tempered Glass (for shelf or span more than 54") Centerline Max 66" □ 1/2" Tempered Glass (for shelf or span more than 66") Centerline Max 72"

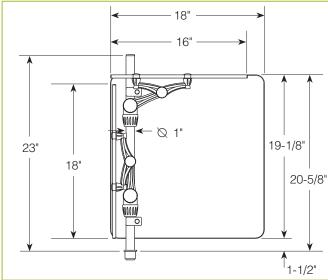
GLASS CORNERS

1" Radius Corner ((standard) 🗀	Square Corners
--------------------	--------------	----------------

XG3500-3

Operator-Serve w/Offset Service Shelf





To meet NSF guidelines, end panels are included on all BSI quotations unless specifically excluded. (See End Panel Page for More Details.)

INSTALLATION OPTIONS

Above-Counter: Stainless Steel Counter	SS1: EZ Mount 2" x 8" Flange
Under-Counter: Stainless Steel Counter	☐ SSU3-H: Heavy-Duty Flange
(Requires Under-Counter Reinforcement & Access)	□ SSU3-N: Narrow Flange
	SSU5-H: Heavy-Duty Flange
	□ SSU5-N: Narrow Flange
Above-Counter: Millwork Counter	■ MW1: Heavy-Duty Flange
	☐ MW2: Narrow Flange
Under-Counter: Millwork Counter	■ MWU3: Narrow Flange
	MWU4: Compression Installation (not recommended for solid surfaces)
	☐ MWU5: Heavy-Duty Flange
See Installation Page for More Details.	





ॐ GENERAL INFORMATION

Project Name: Item: Quantity: XG3500-4 Model: Length:

STANDARD NSF LISTED FINISH OPTIONS

☐ Brushed Aluminum	□ Chrome
☐ Gloss Black	■ Wrinkle Black
□ Smoked Copper	□ Polished Brass Finish
□ Other	

ॐ GLASS THICKNESS

□ 1/4" Tempered Glass (not for shelves) Centerline Max 54"
□ 3/8" Tempered Glass (for shelf or span more than 54") Centerline Max 66"
☐ 1/2" Tempered Glass (for shelf or span more than 66")

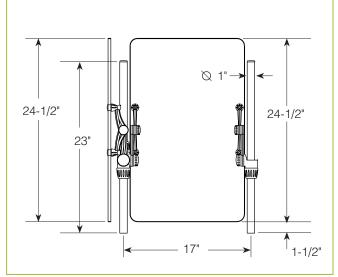
GLASS CORNERS

1" Radius Corner	(standard)	Corners
------------------	-----------	---	---------

XG3500-4

Operator-Serve and/or Partition





To meet NSF guidelines, end panels are included on all BSI quotations unless specifically excluded. (See End Panel Page for More Details.)

⇒ INSTALLATION OPTIONS

Above-Counter: Stainless Steel Counter	☐ SS1: EZ Mount 2" x 8" Flange
Under-Counter: Stainless Steel Counter	☐ SSU3-H: Heavy-Duty Flange
(Requires Under-Counter Reinforcement & Access)	□ SSU3-N: Narrow Flange
	□ SSU5-H: Heavy-Duty Flange
	□ SSU5-N: Narrow Flange
Above-Counter: Millwork Counter	■ MW1: Heavy-Duty Flange
	☐ MW2: Narrow Flange
Under-Counter: Millwork Counter	■ MWU3: Narrow Flange
	MWU4: Compression Installation (not recommended for solid surfaces)
	■ MWU5: Heavy-Duty Flange
See Installation Page for More Details.	





GENERAL INFORMATION

Project Name:

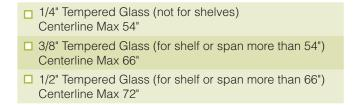
Item:
Quantity:

Model: XG3500-5

Length:

STANDARD NSF LISTED FINISH OPTIONS

☐ Brushed Aluminum	□ Chrome
☐ Gloss Black	■ Wrinkle Black
□ Smoked Copper	☐ Polished Brass Finish
Other	



□ 1" Radius Corner (standard)
□ Square Corners

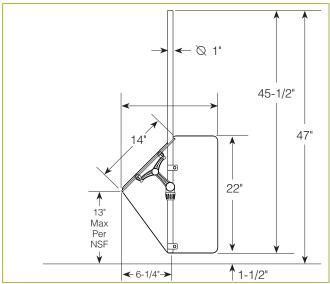
⇒ INSTALLATION OPTIONS

Mounting Method

Contact factory for optional mounting methods.

XG3500-5 Ceiling Mount





To meet NSF guidelines, end panels are included on all BSI quotations unless specifically excluded. (See End Panel Page for More Details.)

■ MW1: Heavy-Duty Flange





GENERAL INFORMATION

STANDARD NSF LISTED FINISH OPTIONS

☐ Stainless Steel #4	□ Chrome
☐ Gloss Black	■ Wrinkle Black
□ Smoked Copper	☐ Polished Brass Finish
Other	

GLASS THICKNESS

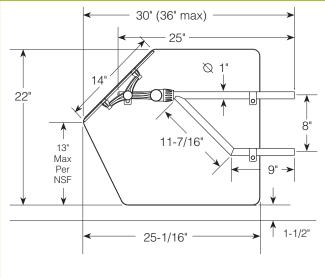
□ 1/4" Tempered Glass (not for shelves)
 Centerline Max 54"
 □ 3/8" Tempered Glass (for shelf or span more than 54")
 Centerline Max 66"
 □ 1/2" Tempered Glass (for shelf or span more than 66")

Centerline Max 72"

□ 1" Radius Corner (standard) □ Square Corners

XG3500-6 Wall Mount





To meet NSF guidelines, end panels are included on all BSI quotations unless specifically excluded. (See End Panel Page for More Details.)

INSTALLATION OPTIONS

Mounting Method

Contact factory for optional mounting methods.

■ MW1: Heavy-Duty Flange



ॐ GENERAL INFORMATION

Project Name:

Item:
Quantity:

Model: XG3560

Length:

STANDARD NSF LISTED FINISH OPTIONS

☐ Stainless Steel #4	□ Chrome
☐ Gloss Black	■ Wrinkle Black
□ Smoked Copper	Polished Brass Finish
Other	

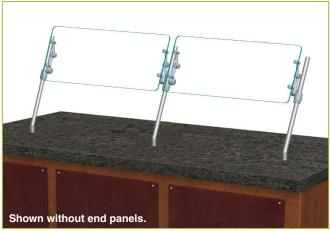
ॐ GLASS THICKNESS

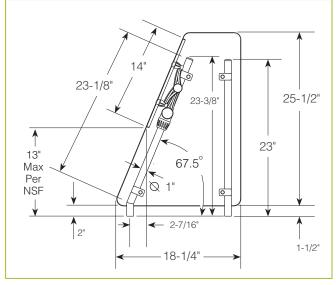
□ 1/4" Tempered Glass (not for shelves)
 Centerline Max 54"
 □ 3/8" Tempered Glass (for shelf or span more than 54")
 Centerline Max 66"
 □ 1/2" Tempered Glass (for shelf or span more than 66")
 Centerline Max 72"

ॐ GLASS CORNERS

□ 1" Radius Corner (standard) □ Square Corners

XG3560 Front Counter Installation





To meet NSF guidelines, end panels are included on all BSI quotations unless specifically excluded. (See End Panel Page for More Details.)

INSTALLATION OPTIONS

Above-Counter: Stainless Steel Counter	□ SS1: EZ Mount 2" x 8" Flange
Under-Counter: Stainless Steel Counter	□ SSU3-H: Heavy-Duty Flange
(Requires Under-Counter Reinforcement & Access)	□ SSU3-N: Narrow Flange
	□ SSU5-H: Heavy-Duty Flange
	SSU5-N: Narrow Flange
Above-Counter: Millwork Counter	■ MW1: Heavy-Duty Flange
	■ MW2: Narrow Flange
Under-Counter: Millwork Counter	■ MWU3: Narrow Flange
	MWU4: Compression Installation (not recommended for solid surfaces)
	■ MWU5: Heavy-Duty Flange
See Installation Page for More Details.	





ॐ GENERAL INFORMATION

Project Name:	
Item:	
Quantity:	
Model:	XG3600
Length:	

STANDARD NSF LISTED FINISH OPTIONS

☐ Brushed Aluminum	□ Chrome
☐ Gloss Black	■ Wrinkle Black
□ Smoked Copper	☐ Polished Brass Finish
□ Other	

ॐ GLASS THICKNESS

□ 1/4" Tempered Glass (not for shelves) Centerline Max 54"
□ 3/8" Tempered Glass (for shelf or span more than 54") Centerline Max 66"
☐ 1/2" Tempered Glass (for shelf or span more than 66") Centerline Max 72"

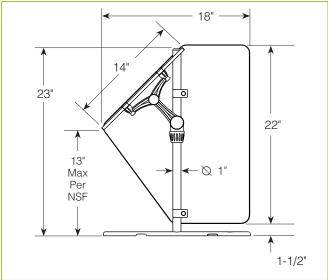
GLASS CORNERS

□ 1" Radius Corner (standard) ■ Square Corners

For overall dimension greater than 47" please call the BSI Factory.

XG3600 **Portable Market Guard**





To meet NSF guidelines, end panels are included on all BSI quotations unless specifically excluded. (See End Panel Page for More Details.)





GENERAL INFORMATION

Project Name:

Item:
Quantity:

Model: XG3900

Length:

STANDARD NSF LISTED FINISH OPTIONS

☐ Stainless Steel #4	☐ Chrome
☐ Gloss Black	□ Wrinkle Black
☐ Smoked Copper	☐ Polished Brass Finish
Other	

LIGHT OPTIONS

- □ LED Light Unit
 □ Linear T-5 Fluorescent Unit

For warmers contact BSI factory.

GLASS THICKNESS

- ☐ 1/4" Tempered Glass (not for shelves) Centerline Max 54"
- 3/8" Tempered Glass (for shelf or span more than 54")Centerline Max 66"
- □ 1/2" Tempered Glass (for shelf or span more than 66") Centerline Max 72"

ॐ GLASS CORNERS

□ 1" Radius Corner (standard) □ Square Corners

⇒ INSTALLATION OPTIONS

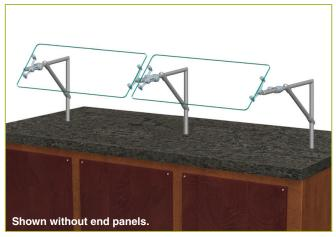
Above-Counter: Stainless Steel Counter
Under-Counter: Stainless Steel Counter
(Requires Under-Counter Reinforcement & Access)

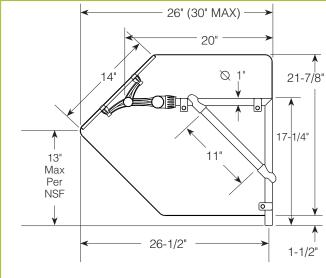
Above-Counter: Millwork Counter

Under-Counter: Millwork Counter

See Installation Page for More Details.

XG3900
Cantilever Self-Serve





To meet NSF guidelines, end panels are included on all BSI quotations unless specifically excluded. (See End Panel Page for More Details.)

□ SS1: EZ Mount 2" x 8" Flange
□ SSU3-H: Heavy-Duty Flange
☐ SSU3-N: Narrow Flange
□ SSU5-H: Heavy-Duty Flange
□ SSU5-N: Narrow Flange
☐ MW1: Heavy-Duty Flange
☐ MW2: Narrow Flange
□ MWU3: Narrow Flange
■ MWU4: Compression Installation (not recommended for solid surfaces)
☐ MWU5: Heavy-Duty Flange

XGuards can be provided with a UL Listed light or warmer.









GENERAL INFORMATION

Project Name:	
Item:	
Quantity:	
Model:	XG3915
Length:	

STANDARD NSF LISTED FINISH OPTIONS

☐ Stainless Steel #4	□ Chrome
☐ Gloss Black	■ Wrinkle Black
□ Smoked Copper	☐ Polished Brass Finish
Other	

▶ LIGHT OPTIONS

- □ LED Light Unit
 □ Linear T-5 Fluorescent Unit
- For warmers contact BSI factory.

⇒ GLASS THICKNESS

- □ 1/4" Tempered Glass (not for shelves) Centerline Max 54"
- □ 3/8" Tempered Glass (for shelf or span more than 54") Centerline Max 66"
- □ 1/2" Tempered Glass (for shelf or span more than 66") Centerline Max 72"

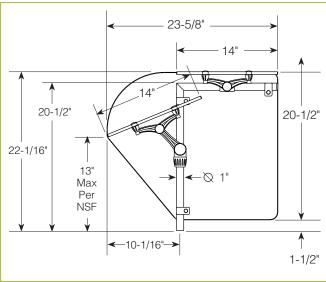
□ 1" Radius Corner (standard) □ Square Corners

≫ INSTALLATION OPTIONS



XG3915
Combo-Serve





To meet NSF guidelines, end panels are included on all BSI quotations unless specifically excluded. (See End Panel Page for More Details.)

- □ SSU3-H: Heavy-Duty Flange
- □ SSU3-N: Narrow Flange
- □ SSU5-H: Heavy-Duty Flange
- □ SSU5-N: Narrow Flange
- MWU3: Narrow Flange
- MWU4: Compression Installation (not recommended for solid surfaces)
- MWU5: Heavy-Duty Flange

XGuards can be provided with a UL Listed light or warmer.









GENERAL INFORMATION

Project Name:

Item:

Quantity:

Model:

Length:

STANDARD NSF LISTED FINISH OPTIONS

□ Stainless Steel #4 □ Chrome
□ Gloss Black □ Wrinkle Black
□ Smoked Copper □ Polished Brass Finish
□ Other _____

LIGHT AND WARMER OPTIONS

□ LED Light Unit
☐ Linear T-5 Fluorescent Unit
■ BSI Stealth [™] Linear Heat Only Unit
□ BSI Stealth [™] Linear Heat and Light Combo Unit (Fluorescent)
■ BSI Stealth [™] Linear Heat and Light Combo Unit (LED)
□ BSI Stealth [™] Linear Double Heat and Light Combo Unit (Fluorescent)
■ BSI Stealth [™] Linear Double Heat and Light Combo Unit (LED)
☐ Hatco [®] Brand Heat Only Unit
☐ Hatco® Brand Heat and Light Combo Unit

GLASS THICKNESS

1/4" Tempered Glass (not for shelves)
 Centerline Max 54"

 3/8" Tempered Glass (for shelf or span more than 54")
 Centerline Max 66"

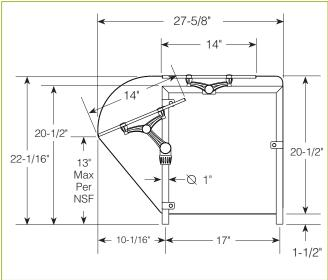
 1/2" Tempered Glass (for shelf or span more than 66")

Centerline Max 72" GLASS CORNERS

□ 1" Radius Corner (standard) □ Square Corners

XG3930 Single-Sided w/Top Shelf





To meet NSF guidelines, end panels are included on all BSI quotations unless specifically excluded. (See End Panel Page for More Details.)

INSTALLATION OPTIONS

3º INCIALLATION OF FICH	
Above-Counter: Stainless Steel Counter	SS1: EZ Mount 2" x 8" Flange
Under-Counter: Stainless Steel Counter	☐ SSU3-H: Heavy-Duty Flange
(Requires Under-Counter Reinforcement & Access)	SSU3-N: Narrow Flange
	☐ SSU5-H: Heavy-Duty Flange
	SSU5-N: Narrow Flange
Above-Counter: Millwork Counter	☐ MW1: Heavy-Duty Flange
	☐ MW2: Narrow Flange
Under-Counter: Millwork Counter	☐ MWU3: Narrow Flange
	MWU4: Compression Installation (not recommended for solid surfaces)
	☐ MWU5: Heavy-Duty Flange
See Installation Page for More Details.	

* Approval Drawings Required

XGuards can be provided with a UL Listed light or warmer.









Quantity: XG3930-2

Length:

STANDARD NSF LISTED FINISH OPTIONS

☐ Stainless Steel #4	□ Chrome
☐ Gloss Black	□ Wrinkle Black
□ Smoked Copper	□ Polished Brass Finish
Othor	

≫ LIGHT AND WARMER OPTIONS


- □ LED Light Unit
- ☐ Linear T-5 Fluorescent Unit
- BSI Stealth[™] Linear Heat Only Unit
- □ BSI Stealth[™] Linear Heat and Light Combo Unit (Fluorescent)
- BSI Stealth[™] Linear Heat and Light Combo Unit (LED)
- □ BSI Stealth[™] Linear Double Heat and Light Combo Unit (Fluorescent)
- BSI Stealth[™] Linear Double Heat and Light Combo Unit (LED)
- ☐ Hatco® Brand Heat Only Unit
- ☐ Hatco® Brand Heat and Light Combo Unit

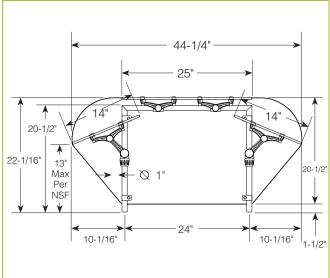
- □ 1/4" Tempered Glass (not for shelves) Centerline Max 54"
- □ 3/8" Tempered Glass (for shelf or span more than 54") Centerline Max 66"
- □ 1/2" Tempered Glass (for shelf or span more than 66") Centerline Max 72"

□ 1" Radius Corner (standard) □ Square Corners

XG3930-2

Double-Sided w/Top Shelf





To meet NSF guidelines, end panels are included on all BSI quotations unless specifically excluded. (See End Panel Page for More Details.)

⇒ INSTALLATION OPTIONS

Above-Counter: Stainless Steel Counter	□ SS1: EZ Mount 2" x 8" Flange
Under-Counter: Stainless Steel Counter	☐ SSU3-H: Heavy-Duty Flange
(Requires Under-Counter Reinforcement & Access)	☐ SSU3-N: Narrow Flange
	□ SSU5-H: Heavy-Duty Flange
	☐ SSU5-N: Narrow Flange
Above-Counter: Millwork Counter	■ MW1: Heavy-Duty Flange
	☐ MW2: Narrow Flange
Under-Counter: Millwork Counter	■ MWU3: Narrow Flange
	MWU4: Compression Installation (not recommended for solid surfaces)
	■ MWU5: Heavy-Duty Flange
See Installation Page for More Details.	

* Approval Drawings Required

XGuards can be provided with a UL Listed light or warmer.









GENERAL INFORMATION

Project Name:

Item:
Quantity:

Model:
XG3930-3
Length:

STANDARD NSF LISTED FINISH OPTIONS

□ Stainless Steel #4
□ Chrome
□ Gloss Black
□ Wrinkle Black
□ Smoked Copper
□ Polished Brass Finish
□ Other

LIGHT AND WARMER OPTIONS

LED Light Unit
 Linear T-5 Fluorescent Unit
 BSI Stealth™ Linear Heat Only Unit
 BSI Stealth™ Linear Heat and Light Combo Unit (Fluorescent)
 BSI Stealth™ Linear Heat and Light Combo Unit (LED)
 BSI Stealth™ Linear Double Heat and Light Combo Unit (Fluorescent)
 BSI Stealth™ Linear Double Heat and Light Combo Unit (LED)
 Hatco® Brand Heat Only Unit
 Hatco® Brand Heat and Light Combo Unit

GLASS THICKNESS

- 1/4" Tempered Glass (not for shelves)
 Centerline Max 54"

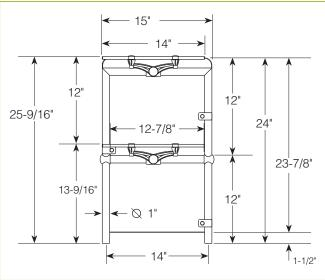
 3/8" Tempered Glass (for shelf or span more than 54")
 Centerline Max 66"
- □ 1/2" Tempered Glass (for shelf or span more than 66") Centerline Max 72"

□ 1" Radius Corner (standard) □ Square Corners

XG3930-3

Two-Tier Display Shelf





To meet NSF guidelines, end panels are included on all BSI quotations unless specifically excluded. (See End Panel Page for More Details.)

To meet NSF guidelines the upper tier will be labeled "For prepackaged food only".

INSTALLATION OPTIONS

Above-Counter: Stainless Steel Counter	☐ SS1: EZ Mount 2" x 8" Flange
Under-Counter: Stainless Steel Counter	□ SSU3-H: Heavy-Duty Flange
(Requires Under-Counter Reinforcement & Access)	□ SSU3-N: Narrow Flange
	☐ SSU5-H: Heavy-Duty Flange
	□ SSU5-N: Narrow Flange
Above-Counter: Millwork Counter	■ MW1: Heavy-Duty Flange
	■ MW2: Narrow Flange
Under-Counter: Millwork Counter	■ MWU3: Narrow Flange
	MWU4: Compression Installation (not recommended for solid surfaces)
	■ MWU5: Heavy-Duty Flange
See Installation Page for More Details.	

* Approval Drawings Required

XGuards can be provided with a UL Listed light or warmer.







Length:

XGUARD™ FOOD SHIELDS

GENERAL INFORMATION Project Name: Item: Quantity: Model: XG3930-5

STANDARD NSF LISTED FINISH OPTIONS

☐ Stainless Steel #4	□ Chrome
☐ Gloss Black	■ Wrinkle Black
□ Smoked Copper	☐ Polished Brass Finish
Other	

LIGHT AND WARMER OPTIONS

LED Light Unit
☐ Linear T-5 Fluorescent Unit
■ BSI Stealth [™] Linear Heat Only Unit
□ BSI Stealth [™] Linear Heat and Light Combo Unit (Fluorescent)
■ BSI Stealth [™] Linear Heat and Light Combo Unit (LED)
□ BSI Stealth [™] Linear Double Heat and Light Combo Unit (Fluorescent)
■ BSI Stealth [™] Linear Double Heat and Light Combo Unit (LED)
☐ Hatco [®] Brand Heat Only Unit
☐ Hatco [®] Brand Heat and Light Combo Unit

1/4" Tempered Glass (not for shelves)
 Centerline Max 54"
 3/8" Tempered Glass (for shelf or span more than 54")
 Centerline Max 66"
 1/2" Tempered Glass (for shelf or span more than 66")
 Centerline Max 72"

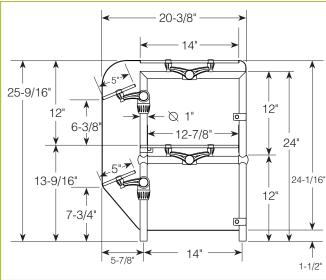
GLASS CORNERS

	□ 1" Radius Corner (standard) 🗆	Square Corners
--	----------------------	-------------	----------------

XG3930-5

Two-Tier Display Case





To meet NSF guidelines, end panels are included on all BSI quotations unless specifically excluded. (See End Panel Page for More Details.)

To meet NSF guidelines the upper tier will be labeled "For prepackaged food only".

INSTALLATION OPTIONS

Above-Counter: Stainless Steel Counter	☐ SS1: EZ Mount 2" x 8" Flange
Under-Counter: Stainless Steel Counter	□ SSU3-H: Heavy-Duty Flange
(Requires Under-Counter Reinforcement & Access)	□ SSU3-N: Narrow Flange
	☐ SSU5-H: Heavy-Duty Flange
	☐ SSU5-N: Narrow Flange
Above-Counter: Millwork Counter	■ MW1: Heavy-Duty Flange
	■ MW2: Narrow Flange
Under-Counter: Millwork Counter	■ MWU3: Narrow Flange
	MWU4: Compression Installation (not recommended for solid surfaces)
	■ MWU5: Heavy-Duty Flange
See Installation Page for More Details.	

* Approval Drawings Required

XGuards can be provided with a UL Listed light or warmer.









GENERAL INFORMATION

Project Name:	
Item:	
Quantity:	
Model:	XG3935
Length:	

STANDARD SPECIFICATIONS

- ☐ 1" Diameter Stainless Steel Posts
- ☐ 3/8" Clear Tempered Front Glass Panels (max. span 66")
- ☐ 3/8" Clear Tempered Glass Top Shelf (max. span 66")
- Max Center Line Post-to-Post Span = 78"
- □ 1/4" Clear Tempered Glass End Panels
- □ 1" Radius Glass Corners

OPTIONS AND ACCESSORIES

NSF-LISTED FINISH OPTIONS

- ☐ Brushed Aluminum (Standard)
- ☐ Gloss Black
- □ Prismatic Brass
- ☐ Statuary Bronze

GLASS FINISHES

- □ Clear (Standard)
- □ Frosted

Other __

- Pattern
- **GLASS CORNERS**
- □ 1" Radius Corners (Standard) □ Square Corners

GLASS PANEL OPTIONS

- □ 1/4" Glass (max. span 54")
- □ 3/8" Glass (max. span 66") (Standard)

☐ Frosted Logo/Imprint

☐ Stainless Steel #8

(Chrome)

■ Matte Black

■ Wrinkle Black

Low-Iron

■ Smoked Copper

□ 1/2" Glass (max. span 72")

MOUNTING STYLES (SELECT ONE)

See installation page for more details.

Above Counter: Stainless Steel Counter **Under Counter:** Stainless Steel Counter

(Reauires Under-Counter Reinforcement & Access)

Above Counter: Millwork Counter **Under Counter:** Millwork Counter

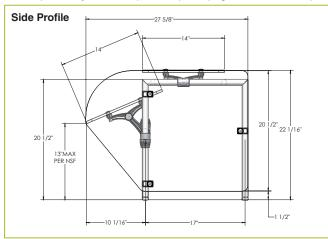
Approval Drawings Required Specifications subject to change without notice.

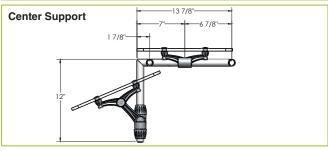
XG3935 ClearSpan

Single-Sided w/Top Shelf



To meet NSF guidelines, end panels are included on all BSI quotations unless specifically excluded. (See end panel page for more details.)





LIGHT AND WARMER OPTIONS

Madal #

моаеі #	Description
□ 2580	BSI Slimline LED Light
□ 790	BSI Stealth Heat-Only Warmer
□ 705	BSI Stealth Heat-Light Combo
□ 500	BSI Stealth Heat-Light-Heat Combo

All BSI light and warmer units are UL Listed. See light and warmer spec sheets for detailed information. Axces is also available with other manufacturers' heat and light units. Contact BSI for details.

- SS1: EZ Mount 2" x 8" Flange
- ☐ SSU3-H: Heavy-Duty Flange ☐ SSU3-N: Narrow Flange
- ☐ SSU5-H: Heavy-Duty Flange ☐ SSU5-N: Narrow Flange
- MW1: Heavy-Duty Flange
- MW2: Narrow Flange
- MWU3: Narrow Flange
- MWU5: Heavy-Duty Flange
- MWU4: Compression Installation (not recommended for solid surfaces)



Length:

XGUARD™ FOOD SHIELDS

GENERAL INFORMATION Project Name: Item: Quantity: Model: XG3945

STANDARD NSF LISTED FINISH OPTIONS

□ Stainless Steel #4 □ Chrome
□ Gloss Black □ Wrinkle Black
□ Smoked Copper □ Polished Brass Finish
□ Other

LIGHT AND WARMER OPTIONS

☐ Hatco® Brand Heat and Light Combo Unit

LED Light Unit
 Linear T-5 Fluorescent Unit
 BSI Stealth™ Linear Heat Only Unit
 BSI Stealth™ Linear Heat and Light Combo Unit (Fluorescent)
 BSI Stealth™ Linear Heat and Light Combo Unit (LED)
 BSI Stealth™ Linear Double Heat and Light Combo Unit (Fluorescent)
 BSI Stealth™ Linear Double Heat and Light Combo Unit (LED)
 Hatco® Brand Heat Only Unit

GLASS THICKNESS

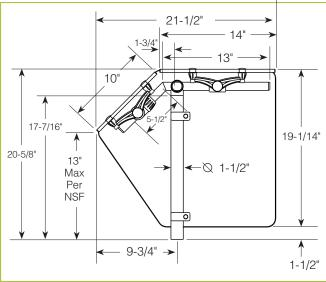
- 1/4" Tempered Glass (not for shelves)
 Centerline Max 54"
 3/8" Tempered Glass (for shelf or span more than 54")
 Centerline Max 66"
 1/2" Tempered Glass (for shelf or span more than 66")
 Centerline Max 72"
- * Maximum span between legs on counter is recommended at 78".

GLASS CORNERS

□ 1" Radius Corner (standard) Square Corners

XG3945 EZ Span





To meet NSF guidelines, end panels are included on all BSI quotations unless specifically excluded. (See End Panel Page for More Details.)

INSTALLATION OPTIONS

Above-Counter	 Surface Installation 720A/726A: Steel Post and Flange w/Flange Cover Surface Installation 725A: Cut Flange
Under-Counter	□ Under-Counter Installation 720A/726A: Steel Post and Flange w/Flange Cover or w/out Flange Cover
(Requires Under-Counter Reinforcement & Access)	Under-Counter Installation 725A: Narrow Custom Flange
See Installation Page for More Details.	

* Approval Drawings Required

XGuards can be provided with a UL Listed light or warmer.









GENERAL INFORMATION

Project Name: Item: Quantity: Model: XG3945-3 Length:

STANDARD NSF LISTED FINISH OPTIONS

☐ Stainless Steel #4 ☐ Chrome ☐ Gloss Black ■ Wrinkle Black ■ Smoked Copper Polished Brass Finish Other

LIGHT AND WARMER OPTIONS

☐ Hatco® Brand Heat and Light Combo Unit

■ LED Light Unit ☐ Linear T-5 Fluorescent Unit ■ BSI Stealth[™] Linear Heat Only Unit ■ BSI Stealth[™] Linear Heat and Light Combo Unit (Fluorescent) □ BSI Stealth[™] Linear Heat and Light Combo Unit (LED) □ BSI Stealth[™] Linear Double Heat and Light Combo Unit (Fluorescent) ■ BSI Stealth[™] Linear Double Heat and Light Combo Unit (LED) ☐ Hatco® Brand Heat Only Unit

⇒ GLASS THICKNESS

□ 1/4" Tempered Glass (not for shelves) Centerline Max 54" □ 3/8" Tempered Glass (for shelf or span more than 54") Centerline Max 66" □ 1/2" Tempered Glass (for shelf or span more than 66") Centerline Max 72"

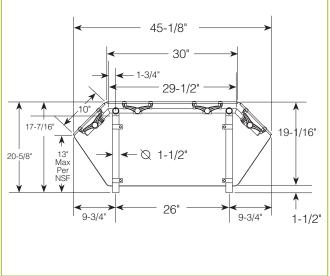
➢ GLASS CORNERS

□ 1" Radius Corner (standard) Square Corners

XG3945-3

Double-Sided EZ Span





To meet NSF guidelines, end panels are included on all BSI quotations unless specifically excluded. (See End Panel Page for More Details.)

INSTALLATION OPTIONS

Above-Counter	 Surface Installation 720A/726A: Steel Post and Flange w/Flange Cover
	☐ Surface Installation 725A: Cut Flange
Under-Counter	Under-Counter Installation 720A/726A: Steel Post and Flange w/Flange Cover or w/out Flange Cover
(Requires Under-Counter Reinforcement & Access)	Under-Counter Installation 725A: Narrow Custom Flange
See Installation Page for More Details.	

* Approval Drawings Required

XGuards can be provided with a UL Listed light or warmer.







^{*} Maximum span between legs on counter is recommended at 78".



GENERAL INFORMATION

Project Name:

Item:
Quantity:
Model:
Length:

XG3950

STANDARD NSF LISTED FINISH OPTIONS

□ Stainless Steel #4
 □ Gloss Black
 □ Wrinkle Black
 □ Smoked Copper
 □ Polished Brass Finish
 □ Other

LIGHT AND WARMER OPTIONS

LED Light Unit
 Linear T-5 Fluorescent Unit
 BSI Stealth™ Linear Heat Only Unit
 BSI Stealth™ Linear Heat and Light Combo Unit (Fluorescent)
 BSI Stealth™ Linear Heat and Light Combo Unit (LED)
 BSI Stealth™ Linear Double Heat and Light Combo Unit (Fluorescent)
 BSI Stealth™ Linear Double Heat and Light Combo Unit (LED)
 Hatco® Brand Heat Only Unit
 Hatco® Brand Heat and Light Combo Unit

GLASS THICKNESS

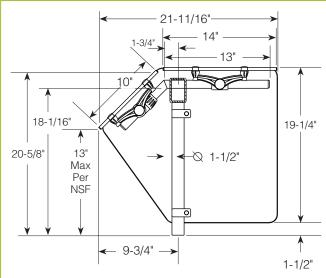
1/4" Tempered Glass (not for shelves)
 Centerline Max 54"
 3/8" Tempered Glass (for shelf or span more than 54")
 Centerline Max 66"
 1/2" Tempered Glass (for shelf or span more than 66")
 Centerline Max 72"

GLASS CORNERS

□ 1" Radius Corner (standard) □ Square Corners

XG3950 Mega Span





To meet NSF guidelines, end panels are included on all BSI quotations unless specifically excluded. (See End Panel Page for More Details.)

≫ INSTALLATION OPTIONS

Above-Counter	 Surface Installation 720A/726A: Steel Post and Flange w/Flange Cover Surface Installation 725A: Cut Flange
Under-Counter	 Under-Counter Installation 720A/726A: Steel Post and Flange w/Flange Cover or w/out Flange Cover
(Requires Under-Counter Reinforcement & Access)	Under-Counter Installation 725A: Narrow Custom Flange
See Installation Page for More Details.	

* Approval Drawings Required

XGuards can be provided with a UL Listed light or warmer.







^{*} Maximum span between legs on counter is recommended at 168".



GENERAL INFORMATION

Project Name:

Item:
Quantity:
Model:
Length:

XG3950-2

STANDARD NSF LISTED FINISH OPTIONS

□ Stainless Steel #4
 □ Gloss Black
 □ Wrinkle Black
 □ Smoked Copper
 □ Polished Brass Finish
 □ Other

LIGHT AND WARMER OPTIONS

☐ Hatco® Brand Heat and Light Combo Unit

LED Light Unit
 Linear T-5 Fluorescent Unit
 BSI Stealth™ Linear Heat Only Unit
 BSI Stealth™ Linear Heat and Light Combo Unit (Fluorescent)
 BSI Stealth™ Linear Heat and Light Combo Unit (LED)
 BSI Stealth™ Linear Double Heat and Light Combo Unit (Fluorescent)
 BSI Stealth™ Linear Double Heat and Light Combo Unit (LED)
 Hatco® Brand Heat Only Unit

GLASS THICKNESS

□ 1/4" Tempered Glass (not for shelves)
 Centerline Max 54"
 □ 3/8" Tempered Glass (for shelf or span more than 54")
 Centerline Max 66"
 □ 1/2" Tempered Glass (for shelf or span more than 66")
 Centerline Max 72"

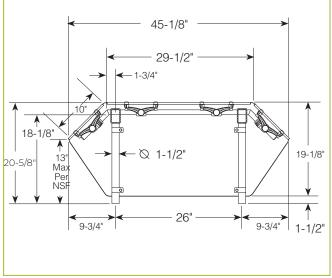
GLASS CORNERS

□ 1" Radius Corner (standard) □ Square Corners

XG3950-2

Double-Sided Mega Span





To meet NSF guidelines, end panels are included on all BSI quotations unless specifically excluded. (See End Panel Page for More Details.)

⇒ INSTALLATION OPTIONS

Above-Counter

Surface Installation 720A/726A: Steel Post and Flange w/Flange Cover

Surface Installation 725A: Cut Flange

Under-Counter

Under-Counter Installation 720A/726A: Steel Post and Flange w/Flange Cover or w/out Flange Cover

(Requires Under-Counter Reinforcement & Access)

Under-Counter Installation 725A: Narrow Custom Flange

See Installation Page for More Details.

* Approval Drawings Required

XGuards can be provided with a UL Listed light or warmer.







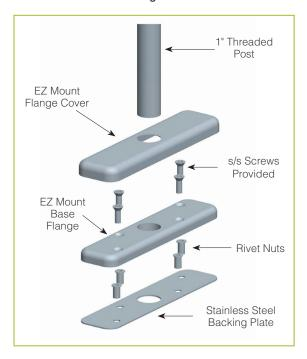
Patent Number US 8,403,430 B2

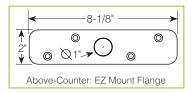
^{*} Maximum span between legs on counter is recommended at 168".



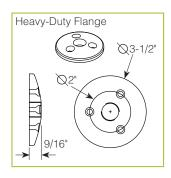
➢ ABOVE-COUNTER INSTALLATION FOR 1" XGUARD POSTS

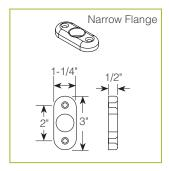
For Stainless Steel Counter SS1: EZ Mount 2" x 8" Flange



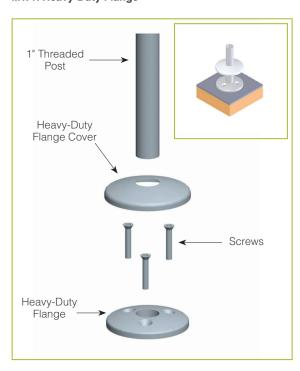




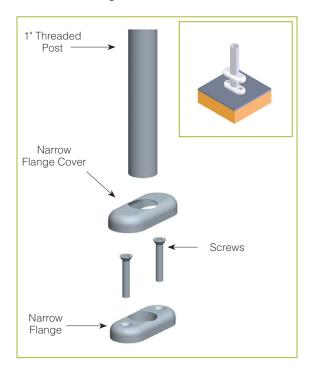




For Millwork Counter MW1: Heavy-Duty Flange



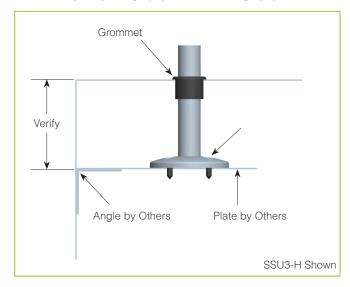
For Millwork Counter MW2: Narrow Flange



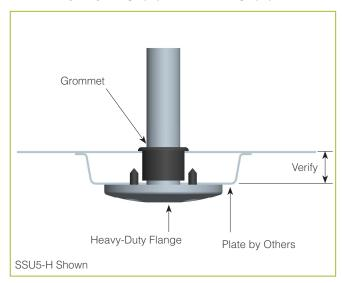


⇒ UNDER-COUNTER INSTALLATION FOR 1" XGUARD POSTS

For Stainless Steel Counter (requires under-counter reinforcement and access) SSU3: Heavy-Duty Flange (-H) or Narrow Flange (-N)

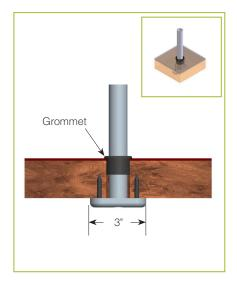


For Stainless Steel Counter (requires under-counter reinforcement and access) SSU5: Heavy-Duty Flange (-H) or Narrow Flange (-N)

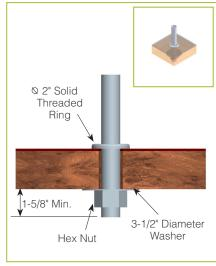


Verify Counter Thickness or Under-Counter Installation Depth in Inches

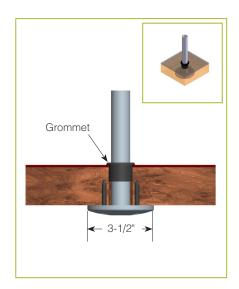
For Millwork Counter MWU3: Narrow Flange



For Millwork Counter
MWU4: Compression Installation
(not recommended for solid surfaces)



For Millwork Counter MWU5: Heavy-Duty Flange

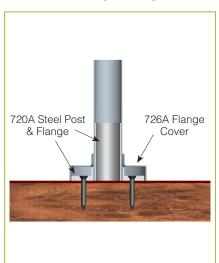


Verify Counter Thickness or Under-Counter Installation Depth in Inches

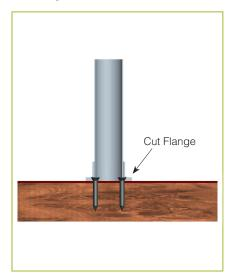


ABOVE-COUNTER INSTALLATION FOR 1-1/2" XGUARD POSTS

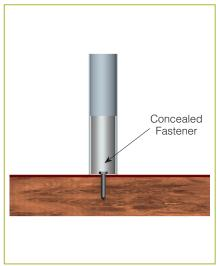
For Millwork Counter Surface Installation 720A/726A: Steel Post and Flange w/Flange Cover



For Millwork Counter Surface Installation 725A: **Cut Flange**



For Millwork Counter **Concealed Fastener** (not for cantilever units)



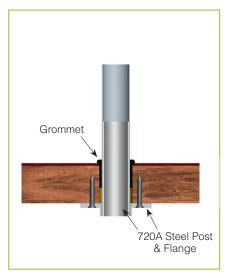
➢ UNDER-COUNTER INSTALLATION FOR 1-1/2" XGUARD POSTS

(requires under-counter reinforcement and access)

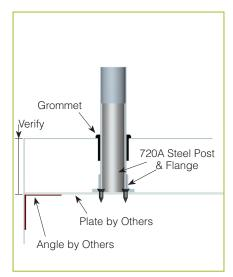
Under-Counter Installation 720A/726A: Steel Post and Flange w/Flange Cover



Under-Counter Installation 720A: Steel Post and Flange w/out Flange Cover



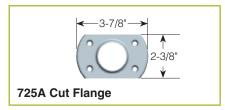
Under-Counter Installation 725A: Narrow Custom Flange



FLANGE AND FLANGE COVER DIMENSIONS

& Flange



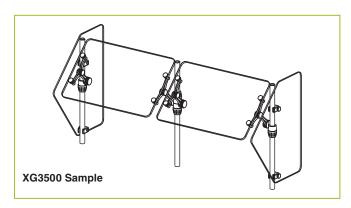


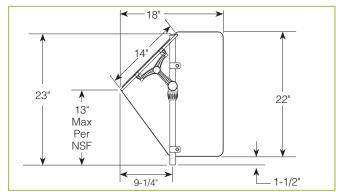


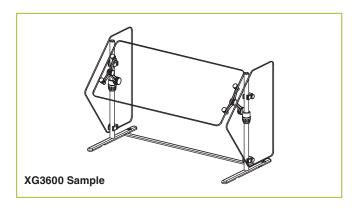


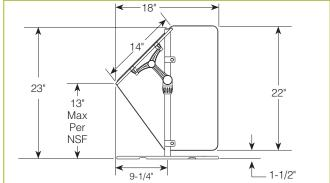
END PANELS

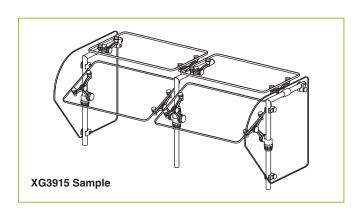
To meet NSF guidelines, end panels are included on all BSI quotations unless specifically excluded. The following section shows size and location of glass end panels for select XGuard models. For end panel information relating to additional models please contact the BSI factory at 1.800.622.9595.

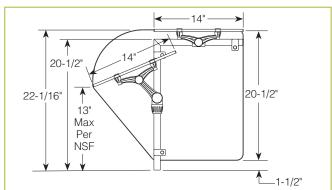
















END PANELS

To meet NSF guidelines, end panels are included on all BSI quotations unless specifically excluded. The following section shows size and location of glass end panels for select XGuard models. For end panel information relating to additional models please contact the BSI factory at 1.800.622.9595.

